





- This presentation may contain forward-looking statements, and may include, but are not limited to, those that discuss strategies, goals, targets, objectives, our long-term plans, financial targets and outlook, current expectations, existing or new projects, existing or new markets, or other non-historical matters. Future outlook are based on current expectations, and they are subject to uncertainties.
- This presentation contains a Non-IFRS financial measures and such as "EBITDA", in addition to the segment reporting. Those terms might be different in other companies, and were calculated based on company's management believes of what is beneficial and useful.

Arab Potash Company 2

## **2022 Highlights**

## Arab Potash Company achieved unprecedented results in terms of Net Revenues, Net Profits and Production Volumes





Consolidated Net Profit

The Highest in the Company's History

**JOD 601 million** 



**Total Assets** 

JOD 2 billion



Return on average Assets (ROA)

38%



**Potash Production Volumes** 

**Record Volumes** 

**2,684** thousand Tons



**Potash Sales Volumes** 

**Record Volumes** 

**2,621** thousand Tons



Red Potash Sales

Quantities

**295** thousand Tons



Supply Kingdom's Treasury with Foreign Currency

The Highest in the Company's History

USD 2.39 billion



Royalties and Tax Payments

JOD 366 million



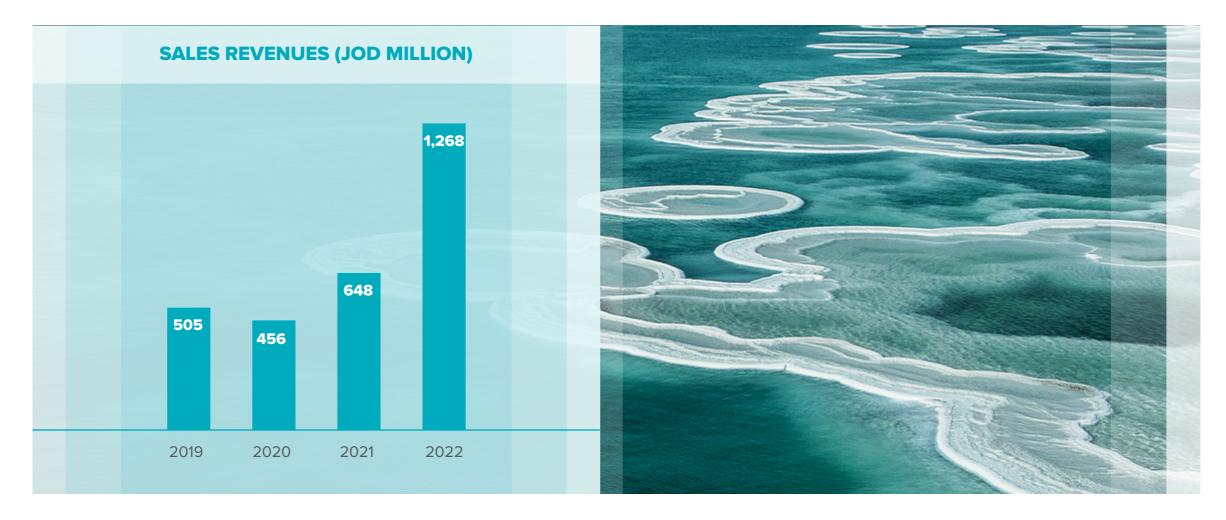
Capital **Expenditures** 

JOD 177 million

## **Consolidated Net Income – million JODs**

In 2022, APC achieved a record Net Revenues with (96%) increase compared to last year



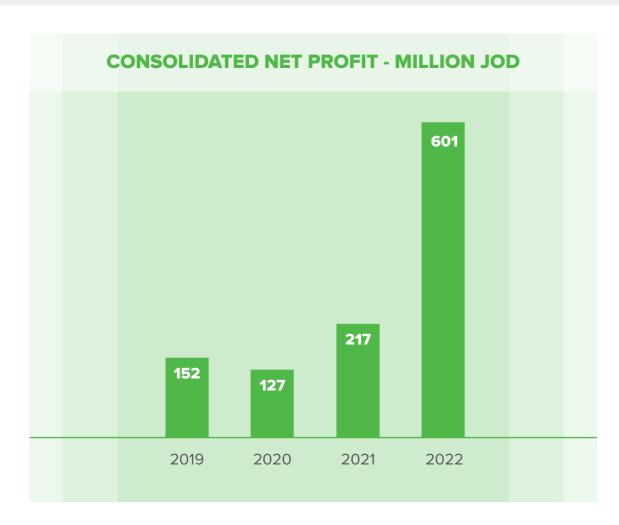


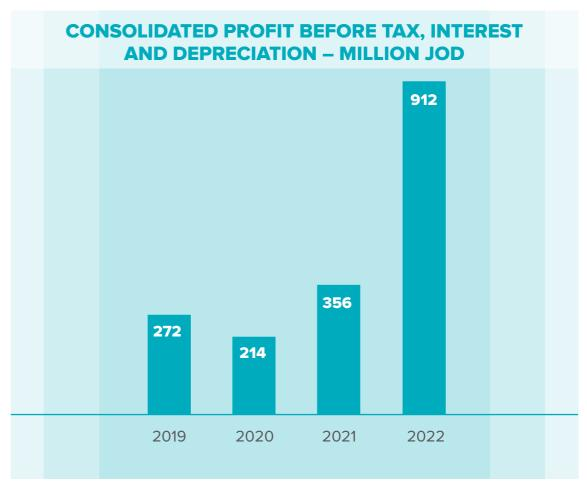
Arab Potash Company

## **EBITDA** and Net Income



In 2022, APC achieved a record Net Profit, the Highest in the Company's history with (177%) increase compared to last year





Arab Potash Company 5



Partners in Food Security